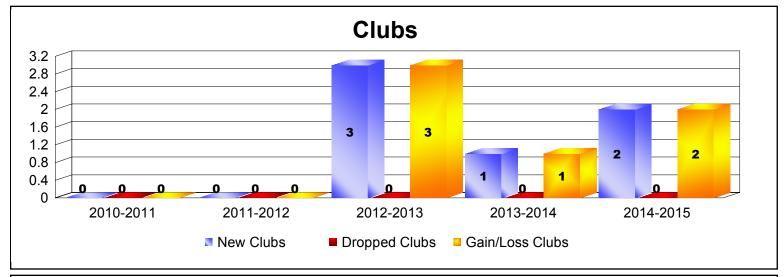
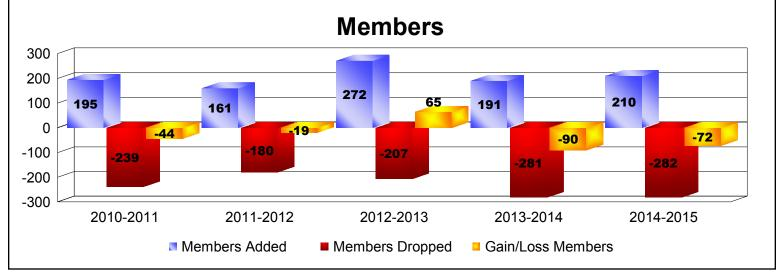
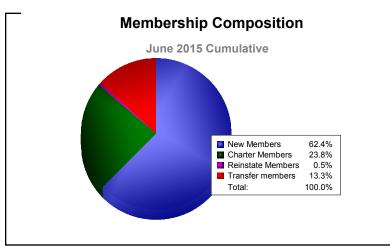
District 31 N

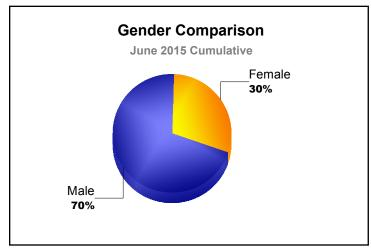
As of June 2015 Cumulative

Year	New Clubs	Dropped Clubs	Gain/ Loss Clubs	New Members	Charter Members	Reinstate Members	Transfer Members	Total Member Added	Total Members Dropped	Gain/ Loss Members
2010-2011	0	0	0	179	0	7	9	195	-239	-44
2011-2012	0	0	0	144	0	5	12	161	-180	-19
2012-2013	3	0	3	157	101	6	8	272	-207	65
2013-2014	1	0	1	125	52	6	8	191	-281	-90
2014-2015	2	0	2	131	50	1	28	210	-282	-72
Average	1	0	1	147	41	5	13	206	-238	-32









MBR0065 Page 1 of 1 7/23/2015 9:11:29AM